



Investor Communication

Performance overview – Q2 & H1FY14

01 November, 2013



Disclaimer

This presentation is for information purpose only and does not constitute an offer, solicitation or advertisement with respect to the purchase or sale of any security of Punj Lloyd (the "Company") and no part of it shall form the basis of or be relied upon in connection with any contract or commitment whatsoever.

This presentation is not a complete description of the Company. Certain statements in the presentation and, if applicable, the subsequent question and answer session and discussions concerning the Company's future growth prospects contain words or phrases that are forward looking statements. All forward looking statements are subject to risks, uncertainties and assumptions that could cause actual results to differ materially from those contemplated by the relevant forward looking statement. Any opinion, estimate or projection herein constitutes a judgment as of the date of this presentation, and there can be no assurance that future results or events will be consistent with any such opinion, estimate or projection. The information in this presentation is subject to change without notice, its accuracy is not guaranteed, it may be incomplete or condensed and it may not contain all material information concerning the Company. We do not have any obligation to, and do not intend to, update or otherwise revise any statements reflecting circumstances arising after the date of this presentation or to reflect the occurrence of underlying events, even if the underlying assumptions do not come to fruition.

All information contained in this presentation has been prepared solely by the Company. No information contained herein has been independently verified by anyone else. No representation or warranty (express or implied) of any nature is made nor is any responsibility or liability of any kind accepted with respect to the truthfulness, completeness or accuracy of any information, projection, representation or warranty (expressed or implied) or omissions in this presentation. Neither the Company nor anyone else accepts any liability whatsoever for any loss, howsoever, arising from any use or reliance on this presentation or its contents or otherwise arising in connection therewith. This presentation may not be used, reproduced, copied, distributed, shared, or disseminated in any other manner.

Punj Lloyd – The Group

Punj Lloyd Limited (A Diversified Global EPC Conglomerate)

• Energy

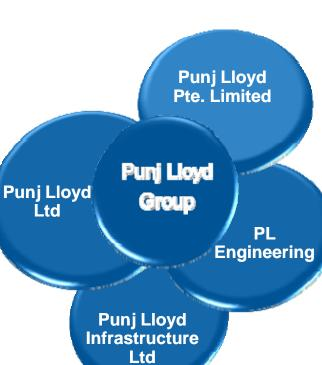
- Oil & Gas Offshore Platform, Onshore Field Development, Pipelines, Tankage and Terminals, Process Plants,
- Power : Thermal, Nuclear
- Renewables : Non–conventional Power, Bio Fuels, Green Buildings & Infrastructure and Water

• Infrastructure

- Transport :Subways & Metro Systems, Airports, Highways & Expressways, Tunnels & Caverns, Seaports & Terminals, Bridges, Flyovers & Interchanges
- Utilities : Reservoirs & Treatment Plants
- Building : Hospitality & Leisure, Commercial, Industrial, Institutional, Residential Complexes, Healthcare & Townships & Industrial Parks

Defence

- Land Systems, Aviation and Defence Electronics
- Onshore Drilling
- Polymers, Petrochemicals & Chemicals



Punj Lloyd Infrastructure Ltd (Project Development Company)

- Transportation, Energy & Urban Infrastructure
- Focused on Public Private Partnership

Punj Lloyd Pte Limited (One of the leading South East Asian Co.)

- Primarily a holding and investment Company
- Operates in South East Asia in buildings, transportation, civil construction for various utilities, oil and gas pipelines, refineries and tankage

Punj Lloyd

- Major subsidiaries (contributing around 85% to total net sales)
- Sembawang Engineers & Constructors Pte Ltd
- Punj Lloyd Oil & Gas Sdn Bhd
- PT. Punj Lloyd Indonesia

PL Engineering Limited (An Engineering Services Co.)

- Oil & Gas
- Petrochemicals, Chemicals & Fertilizers
- Power : Nuclear & Thermal
- Automotive & Aerospace



Business Structure & Solutions

Oil & Gas	Onshore & Offshore Pipelines, Onshore & Offshore field Development, Gas Processing, Tankage and Terminals	
Process	Refineries, Polymers & Petrochemicals, Chemicals	
Power	Thermal, Nuclear	
Utilities	Water & Sewage Treatment Facilities, Reservoirs, Centralized Utilized	
Infrastructure	Subway & Metro Systems, Airports, Highways & Expressways, Bridges, Flyovers & Interchanges, Tunnels & Caverns, Seaports & Terminals	
Buildings	Hospitality & Leisure, Commercial, Industrial, Institutional & Residential Complexes, Healthcare, Townships & Industrial Parks	
Asset Management	Asset Preservation & Maintenance	







Financial Results & Operating Highlights

Q2 & H1 FY14





Q2 FY14 – FINANCIAL OVERVIEW

(INR Cr)

Description	Standalone for the Period		Consolidated for the Period	
	Q2 FY14	Q2 FY13	Q2 FY14	Q2 FY13
Net Sales / Income from Operations	1,983	2,077	2,861	2,728
Other Income	269	67	274	44
Total Revenue	2,252	2,144	3,135	2,772
Total Expenditure (Excl. Interest Exp. & Depreciation)	(2,003)	(1,895)	(2,821)	(2,464)
EBITDA	249	249	314	308
EBIDTA as % of Total Revenue	11%	12%	10%	11%
Finance Cost	(189)	(178)	(215)	(198)
Depreciation	(57)	(60)	(92)	(93)
РВТ	3	11	7	17
Тах	(1)	(4)	(5)	(43)
PAT	2	7	2	(26)
Share of Associates & Minority Interest	-	-	(69)	8
Profit for The Period	2	7	(67)	(18)



H1 FY14 – FINANCIAL OVERVIEW

(INR Cr)

Description	Standalone for the Period		Consolidated for the Period	
	H1 FY14	H1 FY13	H1 FY14	H1 FY13
Net Sales / Income from Operations	4,243	3,922	5,861	5,435
Other Income	240	103	241	117
Total Revenue	4,483	4,025	6,102	5,552
Total Expenditure (Excl. Interest Exp. & Depreciation)	(3,993)	(3,555)	(5,496)	(4,947)
EBITDA	490	470	606	605
EBIDTA as % of Total Revenue	11%	12%	10%	11%
Finance Cost	(368)	(334)	(411)	(387)
Depreciation	(112)	(117)	(178)	(186)
PBT	10	19	17	32
Тах	(3)	(7)	(23)	(73)
PAT	7	12	(6)	(41)
Share of Associates & Minority Interest	-	-	(21)	10
Profit for The Period	7	12	(27)	(31)

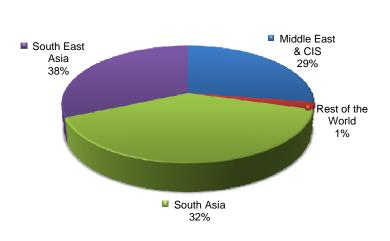


Borrowings – as on Sep 30, 2013 (CONSOLIDATED)

	INR Cr
E&C Activities (A)	5,982
Development Activities (B)	598
Gross Borrowing (C=A+B)	6,580
Less - Cash & Bank Balance (D)	533
Net Borrowing (E=C-D)	6,047
Long Term Debt Equity Ratio	1.0
Current Ratio	1.7

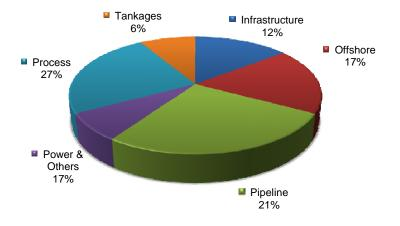


REVENUE ANALYSIS – H1FY14 (CONSOLIDATED)



Geographical Segment

Business Segment



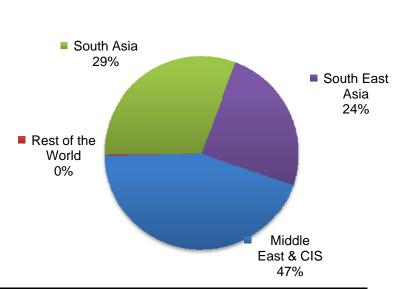
Description	INR Cr	%
Middle East & CIS	1,705	29%
Rest of the World	52	1%
South Asia	1,887	32%
South East Asia	2,217	38%
Total	5,861	100%

Description	INR Cr	%
Infrastructure	674	12%
Offshore	969	17%
Pipeline	1,249	21%
Power & Others	995	17%
Process	1,606	27%
Tankages	368	6%
Total	5,861	100%



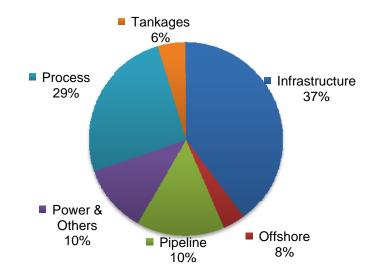
ORDER BACKLOG (Consolidated)*

Geographical Segment



Description	INR Cr	%
Middle East & CIS	9,799	47%
Rest of the World	58	0%
South Asia	6,055	29%
South East Asia	4,979	24%
Total	20,891	100%

Business Segment



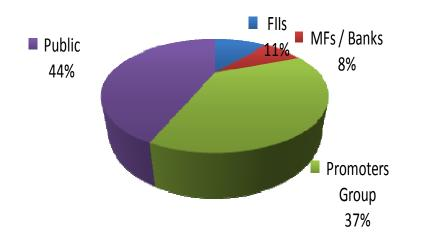
Description	INR Cr	%
Infrastructure	7,819	37%
Offshore	1,728	8%
Pipeline	2,065	10%
Power & Others	2,002	10%
Process	6,138	29%
Tankages	1,139	6%
Total	20,891	100%

* Order Backlog comprises of unexecuted orders as on Sep 30, 2013 plus new orders received after that date.

Punj Lloyd

SHAREHOLDING PATTERN

As on Sep 30, 2013



Listing Date	January-06
Stock Split (FV ` 10/- to FV ` 2/-)	April-07
BSE Code	532693
NSE	PUNJLLOYD
ISIN	INE701B01021
Bloomberg Code	PUNJ:IN
Reuters Code	PUJL.BO



About us

Punj Lloyd is a diversified international conglomerate offering EPC services in Energy and Infrastructure along with engineering and manufacturing capabilities in the Defence sector. Known for its capabilities in delivering mega projects 'on time,' thereby ensuring repeat customers, the Group possesses a rich experience of successfully delivered projects across the globe, while maintaining the highest standards of health, safety, environment and quality (HSEQ). Further information about the Group is available at www.punjlloydgroup.com

For further information please contact:

Vinay Krishan Sood

Punj Lloyd Ltd.

Tel: 0124 2620 221

Fax: 0124 2620 111

Email: vinaysood@punjlloyd.com

Gavin Desa / Ankit Hirawat

Citigate Dewe Rogerson

Tel: 022 6645 1237 / 1244

Fax: 022 6645 1200

Email: gavin@cdr-india.com

ankith@cdr-india.com





Thank You